

# **Technical Journal**

TITLE:

## P5(SPA)/P6(CMA) Software Download Guide

REF NO: TJ 31543.4.6	ISSUING DEPARTMENT: Technical Service	CAR MARKET: United States and Canada		
3 US 7	PARTNER: '510 Volvo Car USA	ISSUE DATE: 2018-05-11	STATUS DATE: 2018-05-16	
FUNC GROUP: 3018	FUNC DESC: Software	Page	1 of 3	

<sup>&</sup>quot;Right first time in Time"

### **Attachment**

File Name	File Size
SPA_CMA_SWDL_180514.pdf	0.2862 MB

## **Vehicle Type**

Type	Eng	Eng Desc	Sales	Body	Gear	Steer	Model Year	Plant	Chassis range	Struc Week Range
2XX							2016-9999		-	201505-999952
5XX							2019-9999		-	201746-999952

## **CSC** Customer Symptom Codes

Code	Description
2V	Technician information/Software/Vehicle communication/Not for warranty use
3L	Technician information/Repair information/Not for warranty use

## **VST** Operation Number

<b>VST Operation Number</b>	Description			
36007-2	Applications download			
36004-2	Software control module downloading			
98646-3	Configuration test acc. to TJ			

## **DTC** Diagnostic Trouble Codes

Rows beginning with \* are modified

Note! If using a printed copy of this Technical Journal, first check for the latest online version.

# **Technical Journal 31543.4.6**



#### **Text**

#### **DESCRIPTION:**

PDS = Pre Delivery Service VIDA = Vehicle Information and Diagnostics for Aftersales

\*New TJ number for voice control

**Total Upgrade:** Should be performed if there is a valid customer complaint or if directed to by a Technical Journal or a Quality Bulletin. It is no longer necessary to perform Total Upgrade at every service visit.

The customer complaint should be clearly stated in the repair text. Warranty claims without this description may be rejected.

**Service 2.0 Upgrade:** Should be performed at a scheduled maintenance service when Total Upgrade is not being used for a repair at the same retailer visit.

PDS Upgrade: Should be performed at Retail Car Customer Delivery.

#### **SERVICE:**

See attached guide.

When necessary, refer to CPI 19-2016 and SMB 00-424 for warranty claim information when handling repairs which require lengthy diagnostic and/or difficult software downloads.

**IMPORTANT NOTE:** Map and Voice control upgrades are no longer required as part of Total Upgrade or Service 2.0 however it is *recommended* that they be upgraded for maximum customer satisfaction. **Map upgrades can NOT be claimed under warranty.** 

\*Voice control database upgrades can only be claimed if there is a valid customer complaint as per TJ 33211

#### **VEHICLE REPORT:**

n/a

To view TJ attachment continue to next page. This TJ has one attachment.

Page 2 of 3 2018-05-16

<sup>\*</sup>Vehicle type list updated



SPA/CMA SW Guide
Connect battery charger & voltmeter.

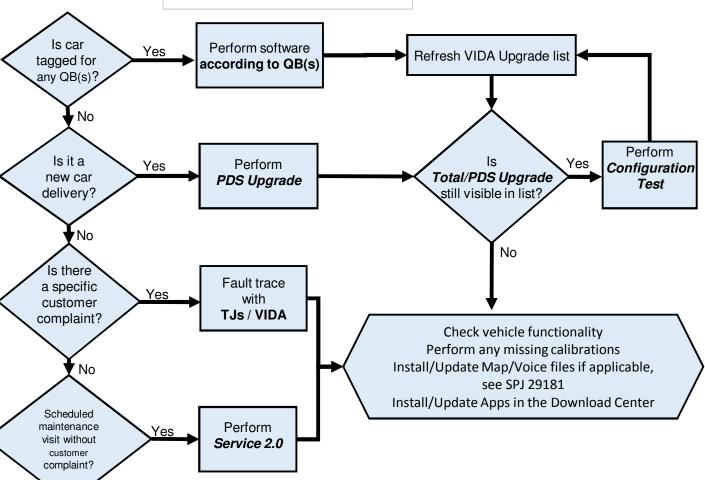
Use VIDA Service Functions 12 V power overview to confirm battery State of Charge is over 70%

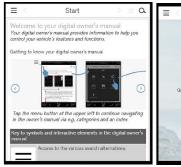
battery State of Charge is over 70% and positive current is entering the battery.

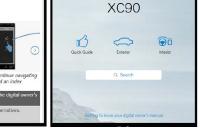
14.56 A

CEM - Battery State of Charge (SoC) 80 %









Start

Before Courtesy Upgrade

After Courtesy Upgrade

- Courtesy Upgrade C10006, 31483274, then 31483275, see TJ 30991
- QB 39816: 31483300 (XC90), 31682450 (S90/V90/V90CC)
- QB R89702: 31483292 (Panoramic Sun Roof Switch SW)
- QB 39820: 31678916 (T8 ERS)
- QB 39835: 31483292 (XC90), 31654144 (S90/V90/V90CC) (VCM)
- DTC IHU-U130B87 (LIN BUS #19) may be present after an Upgrade and can be ignored.
- Some functions, such as the climate system, may not resume normal operation until the car has been locked for 15 minutes.