# Technical Service Bulletin

Mazda North American Operations Irvine, CA 92618-2922



Subject: MULTIPLE ELECTRICAL MALFUNCTIONS AFTER BODY REPAIR	Bulletin No.: 09-010/19
	Last Issued: 08/07/2019

# **BULLETIN NOTES**

This bulletin supersedes the previously issued bulletin(s) listed below: The changes are noted below in red.

Previous TSBs:	Date(s) Issued:
09-010/19	02/05/2019
09-035/18	09/14/2018
09-059/16	11/29/2016
09-022/14	05/30/2014, 05/20/2014

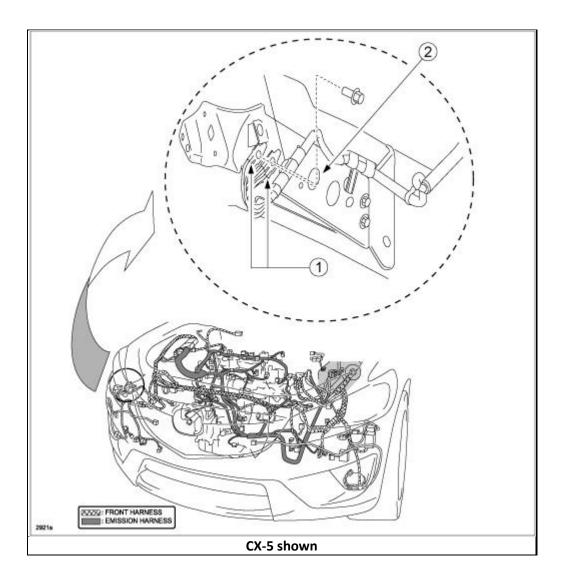
# APPLICABLE MODEL(S)/VINS

2016-2019 CX-3 2013-2019 CX-5 2016-2019 Mazda2 2014-2018 Mazda3 2014-2019 Mazda6

# DESCRIPTION

Some customers may experience one or more electrical malfunctions after a vehicle body repair. The newly painted fender stay (2) may be causing a poor front harness (1) ground connection.

Page 1 of 6

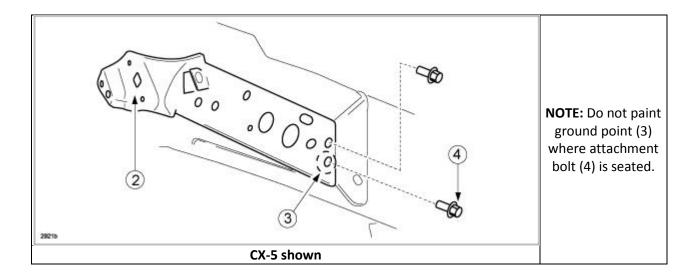


#### Page 2 of 6

MODEL	YEAR	SYMPTOMS
		Symptom 1:
CX-5 2013- 2019		• The customer states:
		- Headlights flash ON and OFF
		- Check engine light ON
	2013-	- Heater blower stopped
	2019	- Engine stalled
		• During the dealer visit, the engine had a slow crank and no start. After charging the
		battery,
		the engine starts and the symptoms related to headlight and heater blower operation
		are duplicated.
•		Symptom 2:
		• The customer states that the engine stalled while driving and does not restart.
		Vehicle inspection finds:
		- M-MDS cannot identify the vehicle
		- Electric cooling fans are ON
		- Ignition cannot be turned OFF
		- Multiple warning lights in the instrument cluster are ON
Mazda3	204.4	Immediately after body repair (front fender stay), the following instrument
	2014-	cluster warning lights are ON:
	2018	<ul> <li>ABS, Brake, DSC TPMS</li> <li>DTC U3003:16 - Battery Power Supply</li> </ul>
		Symptom 1:
		• The customer states that multiple warning lights in the instrument cluster are ON
Mazda6	2014-	while driving.
	2019	<ul> <li>Multiple DTCs are stored in multiple modules' memory:</li> </ul>
	2015	- C0023:62, C1001:92, U0121:00 [EPS], U0121:00 [IC], U0121:00 [SCB],
		U0121:00 [PCM], U0121:00 [SSU], U0401 [BSM], U0415:00, U2005:86 [FSC]
		Symptom 2:
		<ul> <li>Gear shift indicator is not activated if vehicle is started by push button start.</li> </ul>
	2016-	Windshield wipers turn on by themselves when front turn lights or other front lights
Mazda2		are on.
	2019	<ul> <li>No DTCs are stored in memory.</li> </ul>
	2016-	• Windshield wipers turn on by themselves when front turn lights or other front lights
CX-3	2018-2019	are on.
		<ul> <li>No DTCs are stored in memory.</li> </ul>

The front fender stay (2) newly painted surface at ground point (3), where attachment bolt (4) is seated, may create a poor front harness ground connection.

Page 3 of 6

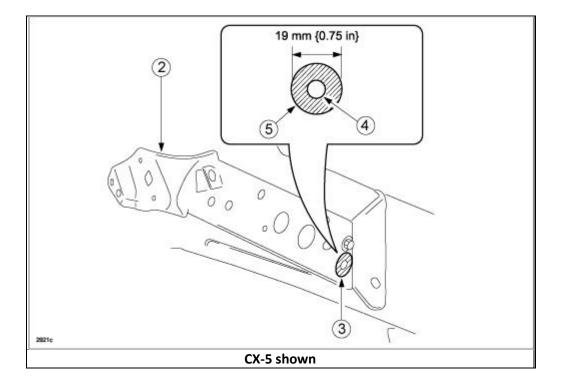


Customers concern can be resolved by sanding off paint at ground point (3) where attachment bolt (4) is seated. After installing the bolt (4), apply touch-up paint to the exposed base material area of the front fender stay.

## NEWLY INSTALLED FRONT FENDER STAY NOTE:

**CAUTION:** If the bolt (4) contact area (3) is painted when the front fender stay (2) is newly replaced, it could cause a malfunction in the PCM. Before painting a newly replaced part, protect the bolt (4) contact area (3) with masking tape (5) as shown in the figure.

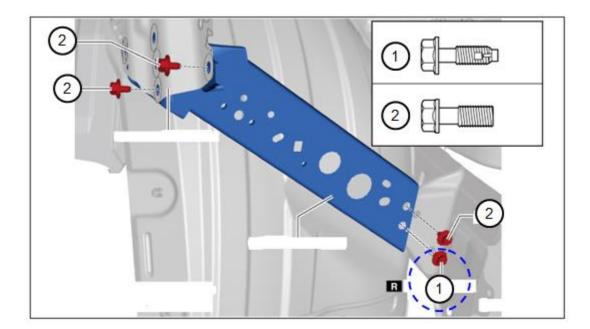
Page 4 of 6



**NOTE:** After installing the bolt (4), apply touch-up paint to the exposed base material area of the front fender stay.

**NOTE:** Always replace the ground bolt (1) if the Workshop Manual or Bodyshop Manual instructs to use the ground bolt for proper grounding.

Page 5 of 6



## Ground bolt (1) Mounting bolt (2)

## WARRANTY COMPLIANCE NOTE:

Vehicle repairs for this concern are not covered under Mazda's warranty policy.

Page 6 of 6