

# SERVICE BULLETIN

 Classification:
 Reference:
 Date:

 TF16-001B
 NTB17-003B
 May 27, 2021

# FLUID LEAK CAUSED BY TRANSFER ASSEMBLY RIGHT SIDE DRIVE SHAFT SEAL

This bulletin has been amended. See AMENDMENT HISTORY on the last page.

Please discard previous versions of this bulletin.

**APPLIED VEHICLES:** 2019-2021 Altima (L34) 2014 Pathfinder Hybrid (R52H)

2015-2021 Murano (Z52) 2014-2020 Rogue (T32)

2016 Murano Hybrid (Z52H) 2017-2019 Rogue Hybrid (T32H) 2013-2020 Pathfinder (R52) 2017-2021 Rogue Sport (J11)

**APPLIED DRIVELINE: AWD only** 

**NOTE:** Bulletin does not apply to S35 series Rogue/Rogue Select.

#### IF YOU CONFIRM

Fluid is leaking from the right side of the transfer assembly (see Figure 1).

**NOTE:** The fluid leak is not caused by the seal shown in Figure 1.

#### **ACTION**

- <u>DO NOT REPLACE</u> the transfer assembly.
- 2. Reseal the transfer assembly.
  - Refer to the Electronic Service Manual (ESM), section




Figure 1

DLN – Driveline or TRANSMISSION & DRIVELINE > DRIVELINE > TRANSFER: TY21C - UNIT REMOVAL AND INSTALLATION > TRANSFER ASSEMBLY for transfer assembly removal, reseal, and installation information.

• Refer to page 2 and 3 for additional information.

**CAUTION:** Be careful not to damage the transfer assembly right side drive shaft seal when reinstalling the drive shaft.

Nissan Bulletins are intended for use by qualified technicians, not 'do-it-yourselfers'. Qualified technicians are properly trained individuals who have the equipment, tools, safety instruction, and know-how to do a job properly and safely. **NOTE:** If you believe that a described condition may apply to a particular vehicle, DO NOT assume that it does. See your Nissan dealer to determine if this applies to your vehicle.

# Typical TY21C Transfer Assembly – Exploded View

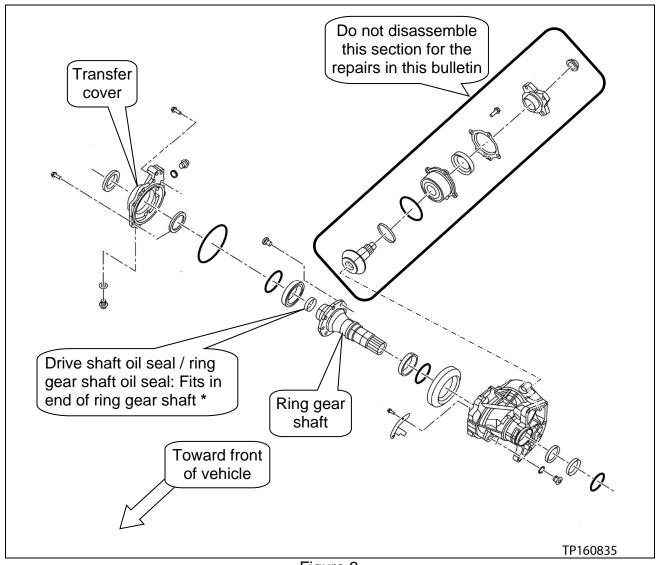


Figure 2

<sup>\*</sup> The seal causing the leak is called "<u>drive shaft oil seal</u>" in the ESM for all applied models except Rogue, Rogue Hybrid, Rogue Sport, and Altima. For these vehicles, it is called "ring gear shaft oil seal".




Figure 3

3/9

NTB17-003B

<sup>\*</sup> The seal causing the leak is called "<u>drive shaft oil seal</u>" in the ESM for all applied models except Rogue, Rogue Hybrid, Rogue Sport, and Altima. For these vehicles, it is called "<u>ring gear shaft oil seal</u>".

#### **PARTS INFORMATION**

#### **Altima**

SYSTEM GROUP	DESCRIPTION	PART # PREFIX (1)	QUANTITY
	SEAL-OIL, DRIVE PINION (Ring Gear Shaft Oil Seal)	33114	1
	SEAL-OIL (Oil Seal)	33142	1
	SEAL-OIL (Oil Seal)	33142	1
	SEAL-O RING (O-ring)	38343	1
	SEAL-OIL (Oil Seal)	33111	2
	SEAL-O RING (O-ring)	33118	1
Transfer assembly	GASKET – FILLER PLUG (Gasket)	11026	
	BEARING (Ring Gear Bearing, Transfer cover side)	38440	1
	BEARING (Ring Gear Bearing, Transfer 38440 cover side)		1
	BOLT (Front and Rear Prop Shaft)	37120	8
	NUT (Rear Prop Shaft)	37171	4
	NUT (Center Bearing)	01223	1
	GASKET-EXHAUST	20692	2
Exhaust	GASKET-EXHAUST	20691	2
Exilaust	NUT	01225	4
	NUT	01223	1
Drive sheft	PIN-COTTER	40073	1
Drive shaft	NUT-HEX	40262	1
Strut	NUT	01223	2
Transfer Oil	Genuine Nissan Super Hypoid GL-5 80W-90	999MP-1XGPP0P (2)	<sup>5</sup> / <sub>8</sub> pint

- (1) Refer to the Electronic Parts Catalog and use the VIN to determine the correct complete Part Numbers for the vehicle you are working on.
- (2) Order this item through the Nissan Maintenance Advantage program: Phone: 877-NIS-NMA1 (877-647-6621). Website order via link on dealer portal www.NNAnet.com and click on the "Maintenance Advantage" link.

# **Murano and Murano Hybrid**

SYSTEM GROUP	DESCRIPTION	PART # PREFIX (1)	QUANTITY
	SEAL-OIL, DRIVE PINION (Drive shaft oil seal)	33114	1
	SEAL-OIL (Oil Seal)	33142	1
	SEAL-OIL (Oil Seal)	33142	1
	SEAL-O RING (O-ring)	38343	1
	SEAL-OIL (Oil Seal)	33111	2
	SEAL-O RING (O-ring)	33118	1
Transfer assembly	GASKET – FILLER PLUG (Gasket)	11026	2
	BEARING (Ring Gear Bearing, 38440 Transfer cover side)		1
	BEARING (Ring Gear Bearing, 38440 Transfer cover side)		1
	BOLT (Front and Rear Prop Shaft)	37120	8
	NUT (Rear Prop Shaft)	37171	4
	NUT (Center Bearing)	01223	1
	GASKET-EXHAUST	20692	1
Fulcourt	GASKET-EXHAUST	20691	2
Exhaust	NUT	NUT 01223	
	NUT	01225	4
<b>D</b> 1 4	PIN-COTTER	40073	1
Drive shaft	NUT-KNUCKLE SPINDLE	40262	1
Strut	NUT	54588	2
Transfer Oil	Transfer Oil  Genuine Nissan Super Hypoid GL-5 80W-90		<sup>5</sup> / <sub>8</sub> pint

<sup>(1)</sup> Refer to the Electronic Parts Catalog and use the VIN to determine the correct complete Part Numbers for the vehicle you are working on.

<sup>(2)</sup> Order this item through the Nissan Maintenance Advantage program: Phone: 877-NIS-NMA1 (877-647-6621). Website order via link on dealer portal www.NNAnet.com and click on the "Maintenance Advantage" link.

#### Pathfinder and Pathfinder Hybrid

SYSTEM GROUP	DESCRIPTION	PART # PREFIX (1)	QUANTITY
	SEAL-OIL, DRIVE PINION (Drive shaft oil seal)	33114	1
	SEAL-OIL (Oil Seal)	33142	1
	SEAL-OIL (Oil Seal)	33142	1
	SEAL-O RING (O-ring)	38343	1
	SEAL-OIL (Oil Seal)	33111	2
Transfer assembly	SEAL-O RING (O-ring)	33118	1
Transfer assembly	GASKET – FILLER PLUG (Gasket)	11026	2
	BEARING (Ring Gear Bearing, Transfer cover side)	38440	1
	BEARING (Ring Gear Bearing, Transfer cover side)	38440	1
	BOLT (Front and Rear Prop Shaft)	37120	8
	NUT (Rear Prop Shaft)	37171	4
	NUT (Center Bearing)	01223	1
	BEARING SEAL, EXHAUST JOINT	20695	1
	GASKET-EXHAUST	20691	2
Exhaust	NUT	01225	2
	NUT	01223	3
	BOLT	01125	3
Drive shaft	PIN-COTTER	40073	1
	NUT-LOCK, FRONT WHEEL BEARING	40262	1
Strut	NUT	54588	2
Transfer Oil	Genuine Nissan Super Hypoid GL-5 80W-90	999MP-1XGPP0P (2)	<sup>5</sup> / <sub>8</sub> pint

<sup>(1)</sup> Refer to the Electronic Parts Catalog and use the VIN to determine the correct complete Part Numbers for the vehicle you are working on.

<sup>(2)</sup> Order this item through the Nissan Maintenance Advantage program: Phone: 877-NIS-NMA1 (877-647-6621). Website order via link on dealer portal www.NNAnet.com and click on the "Maintenance Advantage" link.

# **Rogue and Rogue Hybrid**

SYSTEM GROUP	DESCRIPTION	PART # PREFIX (1)	QUANTITY
	SEAL-OIL, DRIVE PINION (Ring gear shaft oil seal)	33114	1
	SEAL-OIL (Oil Seal)	33142	1
	SEAL-OIL (Oil Seal)	33142	1
	SEAL-O RING (O-ring)	38343	1
	SEAL-OIL (Oil Seal)	33111	2
	SEAL-O RING (O-ring)	33118	1
Transfer assembly	GASKET – FILLER PLUG (Gasket)	11026	2
	BEARING (Ring Gear Bearing, 38440 Transfer cover side)		1
	BEARING (Ring Gear Bearing, 38440 Transfer cover side)		1
	BOLT (Front and Rear Prop Shaft)	37120	8
	NUT (Rear Prop Shaft)	37171	4
	NUT (Center Bearing)	01223	1
	GASKET-EXHAUST	20692	2
Exhaust	GASKET-EXHAUST	20691	2
Exilaust	NUT	01225	4
	NUT	01223	1
Drive shaft	PIN-COTTER	40073	1
Drive shaft	NUT-HEX	40262	1
Strut	NUT	01223	2
Transfer Oil  Genuine Nissan Super Hypoid GL-5 80W-90  999MP-1XGPP0P (2)		<sup>5</sup> / <sub>8</sub> pint	

<sup>(1)</sup> Refer to the Electronic Parts Catalog and use the VIN to determine the correct complete Part Numbers for the vehicle you are working on.

<sup>(2)</sup> Order this item through the Nissan Maintenance Advantage program: Phone: 877-NIS-NMA1 (877-647-6621). Website order via link on dealer portal www.NNAnet.com and click on the "Maintenance Advantage" link.

# **Rogue Sport**

SYSTEM GROUP	DESCRIPTION	PART # PREFIX (1)	QUANTITY
	SEAL-OIL, DRIVE PINION (Ring gear shaft oil seal)	33114	1
	SEAL-OIL (Oil Seal)	33142	1
	SEAL-OIL (Oil Seal)	33142	1
	SEAL-O RING (O-ring)	38343	1
	SEAL-OIL (Oil Seal) 33111		2
	SEAL-O RING (O-ring)	33118	1
Transfer assembly	GASKET – FILLER PLUG (Gasket)	11026	2
	BEARING (Ring Gear Bearing, 38440 Transfer cover side)		1
	BEARING (Ring Gear Bearing, 38440 Transfer cover side)		1
	BOLT (Front and Rear Prop Shaft)	37120	4
	NUT (Rear Prop Shaft) 37171		4
	NUT (Center Bearing)	01223	1
	GASKET-EXHAUST	20692	2
Evhauat	GASKET-EXHAUST	20691	2
Exhaust	NUT	01225	4
	NUT	01223	1
Duine sheet	PIN-COTTER	40073	1
Drive shaft	NUT-HEX	40262	1
Strut	NUT	01223	2
Transfer Oil	Sfer Oil Genuine Nissan Super Hypoid GL-5 80W-90		<sup>5</sup> / <sub>8</sub> pint

- (1) Refer to the Electronic Parts Catalog and use the VIN to determine the correct complete Part Numbers for the vehicle you are working on.
- (2) Order this item through the Nissan Maintenance Advantage program: Phone: 877-NIS-NMA1 (877-647-6621). Website order via link on dealer portal www.NNAnet.com and click on the "Maintenance Advantage" link.

#### **CLAIMS INFORMATION**

# Submit a Primary Part (PP) line claim using the following claims coding:

DESCRIPTION	PFP	OP CODE	SYM	DIA	FRT
R & I Transfer Assembly	(1)	KA01AA	70	22	(2)
Replace Front & Rear Oil Seals	(1)	KA041A	ZR	32	(2)

<sup>(1)</sup> Refer to the Electronic Parts Catalog and use the Pinion Drive Seal part number (33114-\*\*\*\*) as the Primary Failed Part.

#### **AMENDMENT HISTORY**

PUBLISHED DATE	REFERENCE	DESCRIPTION
January 20, 2017	NTB17-003	Original bulletin published
March 25, 2020	NTB17-003A	APPLIED VEHICLES and PARTS INFORMATION revised
May 27, 2021	NTB17-003B	APPLIED VEHICLES revised, and two changes made to the QUANTITY column on page 6

9/9

NTB17-003B

<sup>(2)</sup> Reference the current Nissan Warranty Flat Rate Manual and use the indicated FRT.