# Technical Service Bulletin

## Mazda North American Operations Irvine, CA 92618-2922



Subject:

KNOCKING NOISE FROM STEERING COLUMN WHILE DRIVING

Bulletin No.: 06-001/22

Last Issued: 04/19/2022

#### **BULLETIN NOTES**

## APPLICABLE MODEL(S)/VINS

2020-2021 CX-30 with VINS lower than 3MVDM\*\*\*\*\*240854 (produced before January 14, 2021)

#### **DESCRIPTION**

Some vehicles may exhibit a knocking noise from the steering column while driving. This may be caused by an improper manufacturing process where the worm wheel gear is not at a proper distance.

Customers having this concern should have their vehicle repaired using the following repair procedure.

## **REPAIR PROCEDURE**

- 1. Verify the customer concern.
- 2. Replace the steering column with a modified one according to the instructions on MGSS (STEERING WHEEL AND COLUMN REMOVAL/INSTALLATION).
- 3. Verify the repair.

#### PARTS INFORMATION

Parts Number	Description	Qty.	Notes
DGH9-32-150B	Shaft, Energy Absorber	1	Steering column
B455-32-099B	Bolt, Shaft	2	[R] For Intermediate shaft
9YA01-1003A	Bolt	1	[R] For Steering wheel
KA01-66-154	Bolt, Set	2	[R] For Protector

[R]: Replacement parts

Page 1 of 3

CONSUMER NOTICE: The information and instructions in this bulletin are intended for use by skilled technicians. Mazda technicians utilize the proper tools/ equipment and take training to correctly and safely maintain Mazda vehicles. These instructions should not be performed by "doit-yourselfers." Customers should not assume this bulletin applies to their vehicle or that their vehicle will develop the described concern. To determine if the information applies, customers should contact their nearest authorized Mazda dealership. Mazda North American Operations reserves the right to alter the specifications and contents of this bulletin without obligation or advance notice. All rights reserved. No part of this bulletin may be reproduced in any form or by any means, electronic or mechanical---including photocopying and recording and the use of any kind of information storage and retrieval system ---without permission in writing.

Bulletin No.: 06-001/22

**NOTE:** The part number of the steering column has not been changed for the modification. Identify modified steering columns by the lot number on the steering column as follows.



Modified part (Service part of Steering Column):


• Lot Number (1) 11040001 or later.

The lot number is in YMDD\*\*\*\* format.

- Y: last digit of the production year (1: 2021, 2:2022)
- M: the production month (1: Jan., 2: Feb. ... X: Oct., Y: Nov., Z: Dec.)
- DD: the production date
- \*\*\*\*: serial number

The location of the lot number label (2) is the upper side of the steering column.

NOTE: The steering columns installed in mass production DO NOT have the label in this location.

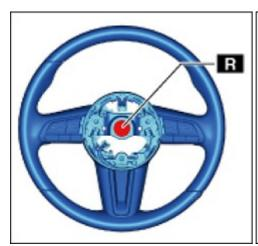


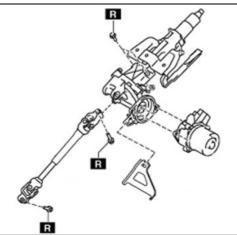
Page 2 of 3

CONSUMER NOTICE: The information and instructions in this bulletin are intended for use by skilled technicians. Mazda technicians utilize the proper tools/ equipment and take training to correctly and safely maintain Mazda vehicles. These instructions should not be performed by "doit-yourselfers." Customers should not assume this bulletin applies to their vehicle or that their vehicle will develop the described concern. To determine if the information applies, customers should contact their nearest authorized Mazda dealership. Mazda North American Operations reserves the right to alter the specifications and contents of this bulletin without obligation or advance notice. All rights reserved. No part of this bulletin may be reproduced in any form or by any means, electronic or mechanical---including photocopying and recording and the use of any kind of information storage and retrieval system ---without permission in writing.

## **Replacement Parts Location:**

- · Lockbolt for Steering wheel
- · Joint bolts for Intermediate shaft
- · Bolts for Protector





## **WARRANTY INFORMATION**

#### NOTE:

- · This warranty information applies only to verified customer complaints on vehicles eligible for warranty repair.
- This repair will be covered under Mazda's New Vehicle Limited Warranty term.
- · Additional diagnostic time cannot be claimed for this repair.

Warranty Type	Α		
Symptom Code	82		
Damage Code	97		
Part Number Main Cause	DGH9-32-150*		
Quantity	1		
Operation Number / Labor Hours:	XXW1AXRX / 1.2 Hrs.		

Page 3 of 3

CONSUMER NOTICE: The information and instructions in this bulletin are intended for use by skilled technicians. Mazda technicians utilize the proper tools/ equipment and take training to correctly and safely maintain Mazda vehicles. These instructions should not be performed by "doit-yourselfers." Customers should not assume this bulletin applies to their vehicle or that their vehicle will develop the described concern. To determine if the information applies, customers should contact their nearest authorized Mazda dealership. Mazda North American Operations reserves the right to alter the specifications and contents of this bulletin without obligation or advance notice. All rights reserved. No part of this bulletin may be reproduced in any form or by any means, electronic or mechanical---including photocopying and recording and the use of any kind of information storage and retrieval system ---without permission in writing.