## N212354521 Heated Vented Seats Retrofit Due to Chip Shortage - Front Seats Only



Release Date: November 2022 Revision: 02

Revision Description: This bulletin has been revised to update the correction statement, update the parts

section, and add an administrative allowance in Net/Admin Allowance for the Sierra HD/Silverado HD ONLY for the radio exchange through an Electronic Service Center. The 1500 LTD and 1500 Limited do not require the radio control. Please discard all

copies of bulletin N212354521-01.

Attention: This program is in effect until November 30, 2025.

		Model Year		Model Year		Model Year		Model Year			
Make	Model	From	То	RPO	Description						
Chevrolet	Silverado 1500 LTD				•						
Chevrolet	Silverado 2500HD/3500HD										
Chevrolet	Traverse	2022	2022								
GMC	Sierra 1500 Limited										
GMC	Sierra 2500HD/3500HD										

Involved vehicles are marked "Open" on the Investigate Vehicle History screen in GM Global Warranty Management system. This site should always be checked to confirm vehicle involvement prior to beginning any required inspections and/or repairs.

Condition	Due to the industry-wide semiconductor shortage, the front heated/ventilated seats, front heated seats, or rear heated seats are not functional on certain 2022 model year vehicles listed above, built beginning November 15, 2021. The affected vehicle owners should have been made aware of the condition at sale, and notified that once parts are available, they would be eligible for a no additional cost retrofit to enable the feature.
Correction	Dealers are to replace the front seat heater control module, replace the front HVAC user interface control module and reprogram the body control module. In addition, Traverse vehicles will require the HVAC control module programming and some Silverado HD and Sierra HD vehicles may require replacement of the AM/FM stereo radio control.

#### **Parts**

Quantity	Part Name	Part No.
1	Module - Front Seat Heater Vent Control	*
1	Control - Heater and Air Conditioning User Interface	*
1 (if	Control – AM/FM Stereo Radio (Silverado HD/Sierra HD)	*
required)	·	

\*Warning: To avoid potential personal injury and/or part damage, the Electronic Parts Catalog (EPC) and VIN MUST BE USED to order the correct part.

IMPORTANT: FOR SILVERADO AND SIERRA ONLY - MULTIPLE PART NUMBERS MAY SHOW IN THE ELECTRONIC PARTS CATALOG. ORDER THE PART THAT <u>DOES NOT</u> INCLUDE RPO 00V IN THE USAGE COLUMN IN THE EPC.

**Important:** Due to limited initial parts availability, dealers should not order parts included in this field action for use as shelf stock. Parts should only be ordered when the dealer has confirmed and validated the customer has a scheduled appointment with the service department.

Parts required to complete this repair are to be obtained from General Motors Customer Care and Aftersales (GMCC&A). For the radio controls specifically, please order from an Electronic Service Center as normal and follow the regular return process on core. Please refer to your "involved vehicles listing" before ordering parts. **Order parts on a CSO = Customer Special Order only**. DRO's may be cancelled. Place the VIN # in the notes field of the order. If there is no VIN in the notes field your order may be cancelled. Please **do not place orders as SPAC**; it will delay shipment of the order and will not provide visibility.

**Reminder:** Parts may be removed from Retail Inventory Management (RIM). Dealers should review the affected parts to confirm RIM managed status. Parts may have quantity limiters in effect.

For Export: Please contact CCA's Export Order Fulfillment group to place the order on your behalf.

N212354521 Heated Vented Seats Retrofit Due to Chip Shortage - Front Seats Only



#### **Warranty Information**

Labor		Labor	Trans.	Net
Operation	Description	Time	Type	Item
9106346*	Install Front Seat Heater Vent Control Module, Heater and Air Conditioning User Interface Control and Reprogram BCM and HVAC		ZFAT	N/A
	Control Module			
	Traverse	1.4		
9106347*	Install Front Seat Heater Vent Control Module, AM/FM Stereo Radio Control (HD only), Heater and Air Conditioning User Interface Control and Reprogram BCM Sierra 1500 Limited		ZFAT	**
	Silverado 1500 LTD Sierra 2500HD/3500HD Silverado 2500HD/3500HD	1.4		

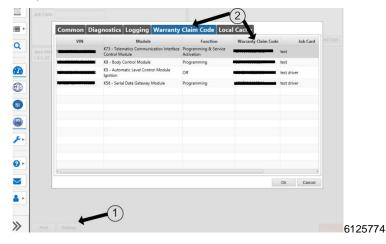
<sup>\*\*</sup> For USA & Canada Only: Submit \$45.00 USD and CAD administrative allowance in Net/Admin Allowance for the Sierra HD/Silverado HD ONLY for the radio exchange through an Electronic Service Center.

Important: \* To avoid warranty transaction rejections, carefully read and follow the instructions below:



- The Warranty Claim Code from the programming event must be accurately entered in the "Warranty Claim Code" field of the transaction.
- When more than one Warranty Claim Code is generated for a programming event, it is required to document all
  Warranty Claim Codes in the "Correction" field on the job card. Dealers must also enter one of the codes in the
  Warranty Claim Code field of the transaction, otherwise the transaction will reject. It is best practice to enter the
  FINAL code provided by SPS2.

### **Warranty Claim Code Information Retrieval**



If the Warranty Claim Code was not recorded on the Job Card, the code can be retrieved in the SPS2 system as follows:

1. Open TLC on the computer used to program the vehicle.

## N212354521 Heated Vented Seats Retrofit Due to Chip Shortage - Front Seats Only



- 2. Select and start SPS2.
- 3. Select Settings (1).
- 4. Select the Warranty Claim Code tab (2).

The VIN, Warranty Claim Code and Date/Time will be listed on a roster of recent programming events. If the code is retrievable, dealers should resubmit the transaction making sure to include the code in the SPS Warranty Claim Code field.

Required - Front Seat Heater Vent Control Module Serial Number Recording for all markets except Canada, US, and Mexico

#### IMPORTANT: \* (TECHNICIAN and WARRANTY ADMINISTRATOR) SERIAL NUMBER

**RECORDING REQUIREMENT.** The replacement Front Seat Heater Vent Control Module serial numbers must be captured by the technician and recorded on the job card. The Warranty Administrator MUST enter the replacement Front Seat Heater Vent Control Module serial numbers in GWM (Global Warranty Management) or in DMS (Dealer Management System). Enter the serial number of the **replacement** Front Seat Heater Vent Control Modules in the **'General Comments'** comments section. Failure to enter this serial number will cause the claim to reject.



6098078

Record the serial number on the seat heater vent control module label.

Pricing Requested [Top]		
Labour Parts Parts Handling Net item Total Taxes - Labour Taxes - Parts Taxes - Net Items Taxes - Deductible Taxes Total	to be calculated	
Customer/Service Agent Participation Amount Transaction Total (USD)	to be calculated s Section [Top]	
General Comments	~	
Comments		
		^
		Ÿ

5906148

## N212354521 Heated Vented Seats Retrofit Due to Chip Shortage - Front Seats Only



### Required – Front Seat Heater Vent Control Module Number Recording for Canada, US, and Mexico

The replacement front seat heater vent control module requires the serial number be recorded. A new process called Replacement Part Traceability (RPT) is being used with this retrofit/Cust Satisfaction Program.

#### **Overview of RPT**

Replacement Part Traceability (RPT) is a new dealer process to document and track critical part serial numbers via the Certified Service Mobile Toolbox (CSMT) application. A field action, service bulletin, or other communication will be issued any time there is a request for technicians to complete an RPT submission. Only critical parts will require an RPT, not every part replacement.

Submitting an RPT request is done using the RPT tool within the CSMT app. Technicians simply scan the VIN of the vehicle and the traceability barcode (barcode or QR code) of the new part being installed on the vehicle. Once scanned, the information is submitted through the CSMT app and stored in a GM database. That's the end of the process.

The free CSMT app, which also includes the Field Product Reporting and Pre-Repair Authorization tools, is available on the Google Play Store (Android devices) and the App Store (Apple devices).

By scanning critical part numbers using the Replacement Part Traceability function, GM will be able to reference replaced parts in the future. The exact parts that are on a vehicle will be known, even after a service part replacement.

The RPT process also simplifies the repair and claim submission processes. It eliminates the need of having technicians write down the 16-character serial number on the job card and for warranty administrators to input the serial number into GWM or DMS.

Refer to TSB 22-NA-070 for specific information on downloading the App to your mobile phone, how to use/submit the new part serial number/QR code information and other related Q and A.

**IMPORTANT:** A new version (3.6) of the Certified Service Mobile Toolbox (CSMT) app for Replacement Part Traceability (RPT) will be available to download on August 8, 2022. This update includes enhanced QR/barcode scanning functionality and minor bug fixes. If you do not have your device programmed to automatically update apps, you must download the latest version no later than **August 22, 2022.** All users must perform this update to be able to continue to use the tools provided in the application.

#### **HOW TO CHECK THE VERSION OF YOUR OPERATING SYSTEM**

- Apple: Settings/General/About/Software Version
- Android: Settings/About Phone/Software Information/Android Version



6098077

If the App is already loaded to your phone, simply:

1. Scan the VIN (door pillar QR code or windshield VIN barcode) and

N212354521 Heated Vented Seats Retrofit Due to Chip Shortage - Front Seats Only



- 2. Scan the new part (QR code) and
- 3. Check the information and if correct then, Submit.

Failure to submit this serial number by RPT may cause the claim to reject.

#### Service Procedure

1. Remove the existing front seat heater vent control module. Refer to *Front Seat Heater Vent Control Module Replacement* in SI. Discard the remove module.

Warning: To avoid potential personal injury and/or part damage, the Electronic Parts Catalog (EPC) and VIN MUST BE USED to order the correct part.

IMPORTANT: FOR SILVERADO AND SIERRA ONLY - MULTIPLE PART NUMBERS MAY SHOW IN THE ELECTRONIC PARTS CATALOG. ORDER THE PART THAT  $\underline{\text{DOES NOT}}$  INCLUDE RPO 00V IN THE USAGE COLUMN IN THE EPC.

- 2. Record the serial number of the new seat heater vent control module (see instructions above).
- 3. Install the new service front seat heater vent control module. Refer to *Front Seat Heater Vent Control Module Replacement* in SI.
- 4. **Sierra HD and Silverado HD Only.** In order to replace the heater and air-conditioning user interface control, it is first necessary to install the correct radio control assembly. Refer to *Radio Control Assembly Replacement* in SI.
- 5. Replace the heater and air-conditioning user interface control. Refer to *Heater and Air Conditioning User Interface Control Replacement* in SI.

Note: Carefully read and follow the instructions below.

- Ensure the programming tool is equipped with the latest software and is securely connected to the data link connector. If there is an interruption during programming, programming failure or control module damage may occur.
- Stable battery voltage is critical during programming. Any fluctuation, spiking, over voltage or loss of voltage will
  interrupt programming. Install a GM Authorized Programming Support Tool to maintain system voltage. Refer to
  www.gmdesolutions.com for further information. If not available, connect a fully charged 12 V jumper or booster
  pack disconnected from the AC voltage supply. DO NOT connect a battery charger.
- Follow the on-screen prompts regarding ignition power mode, but ensure that anything that drains excessive power (exterior lights, HVAC blower motor, etc) is off.
- Clear DTCs after programming is complete. Clearing powertrain DTCs will set the Inspection/Maintenance (I/M) system status indicators to NO.

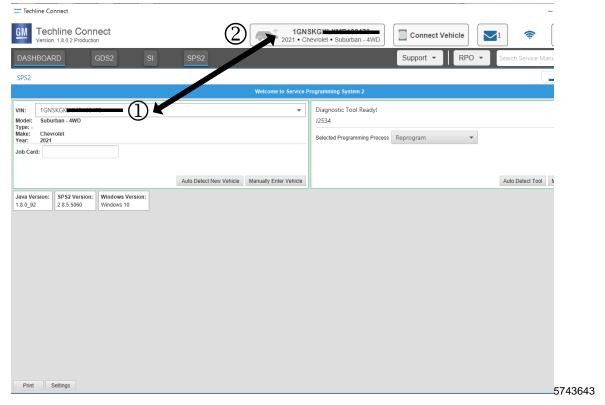
**Important:** The service technician always needs to verify that the VIN displayed in the TLC left side drop down menu and the top center window match the VIN plate of the vehicle to be programmed prior to using Service Programming System 2 (SPS2) for programming or reprogramming a module.

- For the TLC application, service technicians need to always ensure that the power mode (ignition) is "ON" before
  reading the VIN from the vehicle's VIN master module and that they do not select a VIN that is already in the TLC
  application memory from a previous vehicle.
- If the VIN that shows up in the TLC top center window after correctly reading the VIN from the vehicle does not match
  the VIN plate of the vehicle, manually type in the VIN characters from the vehicle VIN plate into the TLC top center
  window and use these for programming or reprogramming the subject module with the correct vehicle VIN and
  software and/or calibrations.
- The Engine Control Module (ECM) is the master module (for VIP vehicles) that TLC reads to determine the VIN of the vehicle. If the VIN read from the vehicle by TLC does not match the VIN plate of the vehicle, the ECM also needs to be reprogrammed with the correct VIN, software and calibrations that match the vehicle's VIN plate.
- The Body Control Module (BCM) is the master module (for GEM vehicles) that TLC reads to determine the VIN of
  the vehicle. If the VIN read from the vehicle by TLC does not match the VIN plate of the vehicle, the BCM also needs
  to be reprogrammed with the correct VIN, software and calibrations that match the vehicle's VIN plate.

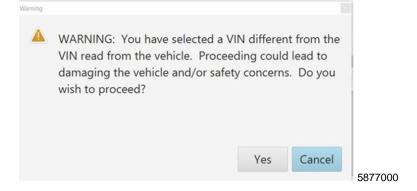
**Caution:** Be sure the VIN selected in the drop-down menu (1) is the same as the vehicle connected (2) before beginning programming.

N212354521 Heated Vented Seats Retrofit Due to Chip Shortage - Front Seats Only



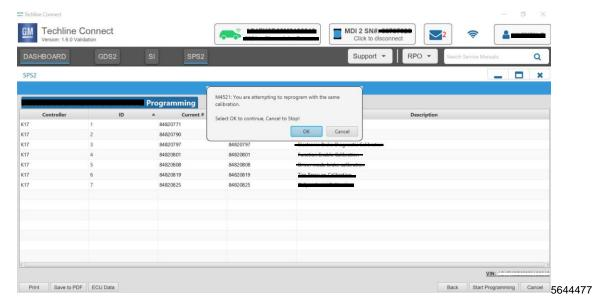


Important: If the vehicle VIN DOES NOT match, the message below will be shown.



N212354521 Heated Vented Seats Retrofit Due to Chip Shortage - Front Seats Only





**Important:** Techline Connect screens shown above.

**Important:** If the same calibration/software warning is noted on the TLC Summary screen, select OK and follow screen instructions. After a successful programming event, the WCC is located in the Service Programming System dialogue box of the SPS Summary screen. No further action is required. Refer to the Warranty section of the bulletin.

- 6. Reprogram the body control module. Refer to K9 Body Control Module: Programming and Setup in SI.
- Traverse only. Reprogram the HVAC Control Module. Refer to HVAC Control Module Reprogramming with SPS in SI.



5644478

**Note:** The screenshot above is an example of module programming and may not be indicative of the specific module that is being programmed. Module selection and VIN information have been blacked out.

**Important:** To avoid warranty transaction rejections, you MUST record the warranty claim code provided on the Warranty Claim Code (WCC) screen shown above on the job card. Refer to callout 1 above for the location of the WCC on the screen.

7. Record SPS Warranty Claim Code on job card for warranty transaction submission.

Note: If a heated seat related DTC is present, refer to SI for diagnostic and repair information.

## N212354521 Heated Vented Seats Retrofit Due to Chip Shortage - Front Seats Only



 Before removing scan tool, verify proper operation of heated seats by pressing heated seat buttons and checking for DTCs.

### **Dealer Responsibility**

All new, used, GM Certified Used, courtesy transportation vehicles, dealer shuttle vehicles, etc. in dealers' possession and subject to this program <u>must</u> be held and inspected/repaired per the service procedure of this bulletin <u>before</u> customers take possession of these vehicles. Involved vehicles must be held and not delivered to customers, dealer-traded, released to auction, used for demonstration, or any other purpose.

All GM Certified Used vehicles currently in the dealers' inventory within the Certified Pre-Owned Inventory System (CPOIS) will be de-certified and must be held and remedied per the service procedure in this bulletin. Upon submitting an accepted/paid warranty transaction in the Global Warranty Management (GWM) system, the vehicle can be re-certified for sale within the CPOIS system, or once again be used in the CTP program.

Dealers are to service all vehicles subject to this program at no charge to customers, regardless of mileage, age of vehicle, or ownership, through November 30, 2025. Customers who have recently purchased vehicles sold from your vehicle inventory, and for which there is no customer information indicated on the involved vehicle listing, are to be contacted by the dealer. Arrangements are to be made to make the required correction according to the instructions contained in this bulletin. A copy of the customer letter is provided in this bulletin for your use in contacting customers. Program follow-up cards should not be used for this purpose, since the customer may not as yet have received the notification letter.

In summary, whenever a vehicle subject to this program enters your vehicle inventory or is in your facility for service through November 30, 2025, you must take the steps necessary to be sure the program correction has been made before selling or releasing the vehicle.

### Dealer Reports - For USA & Export

For dealers with involved vehicles, a listing has been prepared and will be available through GM GlobalConnect Maxis Field Action Reports or sent directly to export dealers. The Inventory tab of the dealer reports will contain VINs that apply to this field action. This information is intended to assist dealers with the **PROMPT COMPLETION** of these vehicles. The Customer In-Service tab will contain customer names and addresses from Motor Vehicle Registration Records. The use of such motor vehicle registration data for any purpose other than follow-up necessary to complete this field action may be a violation of law in several states.

### Courtesy Transportation - For USA & Canada

Courtesy transportation is available for customers whose vehicles are involved in a product program and still within the warranty coverage period. See General Motors Service Policies and Procedures Manual for courtesy transportation program details.

#### **Customer Notification**

USA & Canada - General Motors will notify customers of this program on their vehicle (see copy of customer letter included with this bulletin).

Export - Letters will be sent to known owners of record located within areas covered by the US National Traffic and Motor Vehicle Safety Act. For owners outside these areas, dealers should notify customers using the attached sample letter.

## N212354521 Heated Vented Seats Retrofit Due to Chip Shortage - Front Seats Only



Oatabar 2022

	October 2022
This notice applies to your vehicle, VIN:	

Dear General Motors Customer:

Our records indicate that, at the time you purchased or leased your GM vehicle, the vehicle was not equipped with some of its intended features due to a nationwide parts shortage.

We are pleased to inform you that your GM dealer is now ready to enable your front heated seats or front heated/ventilated seats. However, due to continued parts shortages, your vehicle may have additional features that will require service at a later date in order to be enabled. We will contact you once parts are available to enable those features in your vehicle.

What We Will Do: Your GM dealer will install the required parts and software in your vehicle to enable your front heated seats or front heated/ventilated seats. This service will be performed for you at no charge until November 30, 2025.

What You Should Do: We recommend that you contact your GM dealer as soon as possible to schedule an appointment for this retrofit.

If you have any questions or concerns that your dealer is unable to resolve, please contact the appropriate Customer Assistance Center at the number listed below.

For the hearing or speech impaired, please contact our Customer Assistance Center using the Telecommunication Relay Service by dialing 711 then providing the appropriate Customer Assistance Center number for your vehicle.

Division	Number	Text Telephones (TTY)
Chevrolet	1-800-222-1020	711 / 1-800-833-2438
GMC	1-800-462-8782	711 / 1-800-833-2438
Puerto Rico – English	1-866-467-9700	
Puerto Rico – Español	1-866-467-9700	
Virgin Islands	1-866-467-9700	

We appreciate your patience while we continue to work to obtain the necessary parts to enable these features in your GM vehicle. We want you to know that we will do our best, throughout your ownership experience, to ensure that your GM vehicle provides you with many miles of enjoyable driving.

Neelie O'Connor Global Executive Director Customer Experience Operations

N212354521

# GLOBAL SAFETY FIELD INVESTIGATIONS DCS6326 URGENT - DISTRIBUTE IMMEDIATELY

Date: November 4, 2022

Subject: REVISION: N212354521-02 - Customer Satisfaction Program

Heated Vented Seats Retrofit Due to Chip Shortage

Front Seat Heater Vent Module, Switches and Programming

Revised Correction, Parts, Warranty section

Models: 2022 Chevrolet Silverado 1500 LTD

2022 Chevrolet Silverado 2500HD/3500HD

2022 Chevrolet Traverse

2022 GMC Sierra 1500 Limited 2022 GMC Sierra 2500HD/3500HD

To: All General Motors Dealers

This bulletin has been revised to update the correction statement, update the parts section, and add an administrative allowance in Net/Admin Allowance for the Sierra HD/Silverado HD ONLY for the radio exchange through an Electronic Service Center. The 1500 LTD and 1500 Limited do not require the radio control. Please discard all copies of bulletin N212354521-01.

END OF MESSAGE GLOBAL SAFETY FIELD INVESTIGATIONS