

TECHNICAL SERVICE BULLETIN

Classification:	Reference:	Date:		
BT23-013	NTB23-069	August 30, 2023		


FRONT PASSENGER INSTRUMENT LOWER COVER FITMENT

APPLIED VEHICLES: 2023 ARIYA (FE0)

APPLIED DATES: Built on or before June 13, 2023

IF YOU CONFIRM

The front passenger (RH) side instrument lower cover hangs low causing poor fitment and appearance (Figure 1 and Figure 2).






Figure 1 Figure 2

ACTION

Follow the **SERVICE PROCEDURE** on page 2 to trim the instrument lower cover for proper fitment.

IMPORTANT: The purpose of **ACTION** (above) is to give you a quick idea of the work you will be performing. You MUST closely follow the entire **SERVICE PROCEDURE** as it contains information that is essential to successfully completing this repair.

Bulletins are intended for use by qualified technicians, not 'do-it-yourselfers'. Qualified technicians are properly trained individuals who have the equipment, tools, safety instruction, and know-how to do a job properly and safely. **NOTE:** If you believe that a described condition may apply to a particular vehicle, DO NOT assume that it does. See your Nissan dealer to determine if this applies to your vehicle.

SERVICE PROCEDURE

- 1. Remove the front passenger instrument lower cover.
 - a. Remove the instrument lower cover fixing nut.
 - b. Disengage the four (4) fixing metal clips according to numerical order 1→2 indicated by the arrows as shown in Figure 3, and then remove the instrument lower cover.

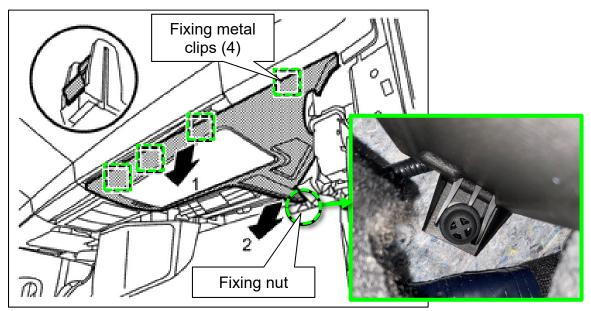


Figure 3

2/4 NTB23-069

2. Using a suitable cutting tool, cut along the ribs shown in Figure 4.

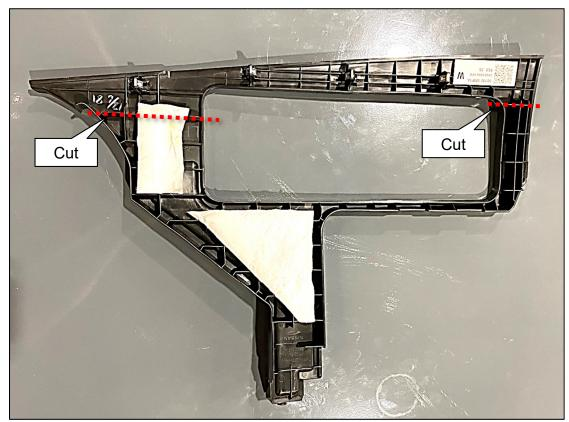


Figure 4

3. Using a suitable trimming or grinding tool, remove all the sharp edges around the cut portions.




Figure 5

4. Reinstall the instrument lower cover in reverse order of removal.

3/4 NTB23-069

CLAIMS INFORMATION

Submit a Primary Part (PP) type line claim using the following claims coding:

DESCRIPTION	PFP	OP CODE	SYM	DIA	FRT
Perform Lower Instrument Panel Repair	(1)	VX5ZAA	ZE	32	0.2

(1) Reference the electronic parts catalog and use the Instrument Lower Assy Panel (68102-****) as the Primary Failed Part (**PFP**).

AMENDMENT HISTORY

PUBLISHED DATE	REFERENCE	DESCRIPTION
August 30, 2023	NTB23-069	Original bulletin published

4/4 NTB23-069